IX. The Second Stage Adding/Dropping Course (1/9)

A. System Rules

- (1) Students who register first will be enrolled first, without complement orderly
- (2) Add the Second Extended General education elective course (GQ, EQ, KQ, and IQ)
- (3) Those who have already chosen one of the following courses, and can't be allowed to select another of the same category:
 - 1. Compulsory PE course
 - 2. Elective PE course
 - **3.** Military Training course

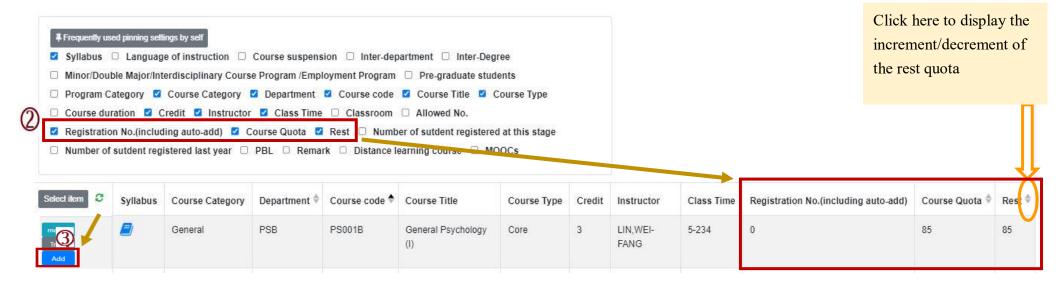
IX. The Second Stage Adding/Dropping Course (2/9)

B. Add Course

- (1) "Course Inquiry" Adding
 - 1. To Click the "Filter criteria" search for courses to add according to your requirements.



- 2. Check "Registration No. (including auto-add)", "Course selection No.", "Filtering No.", and can view information such as course selection balance.
- 3. Click "Add".



IX. The Second Stage Adding/Dropping Course (3/9)

(2) The adding for "Course Inquiry"

1. Courses that will be added can be added to the tracking list in advance.

Select item	Syllabus	Course suspension	Course Category	Department $\stackrel{\diamond}{\Rightarrow}$	Course code 븆	Course Title	Course Type	Credit	Instructor
Track Add	•		Science	PSB	PS000B	Introduction to Natural Science and Artificial Intelligence	Compulsory	2	I Elizabeth Cha

2. Click "Add" in the tracking list.

[Left List] Click "Tracking List" to display the detailed information of the course in "Tracking List".

Tracking List (3)	Select item	Course suspension	Course Category	Department 🔶	Course code 🔶	Course Title	Course Type	Credit	Instructor
Add BA945A-Physical Education (I)-PE 1-78	Information Remove Add		PE	BA	BA945A	Physical Education (I)	Compulsory	0	CHIANG, HUAI- HSIAO
RemoveAddAC945A-Physical Education (I)-PE 4-56RemoveAddAC945B-Physical Education (I)-PE 2-34	Information Remove Add	N	PE	ACB	AC945A	Physical Education (I)	Compulsory	0	TSAI, CHUNG- HSIEH
	Information Remove Add		PE	ACB	AC945B	Physical Education (I)	Compulsory	0	CHEN, CHIEN- TING ,LIN, KUO- CHUAN

IX. The Second Stage Adding/Dropping Course (4/9)

C. View the Result of Adding Courses

The operational order of the system will be depended on the following two points: ① Whether the student meets the following status "Inter-Degree, Inter-department, Minor/Double major/Interdisciplinary Course Program/Employment Program, Pre-graduate students"→② Whether the course still has "Rest", the results are as follows:

- (1) Can't be added:
 - a. The course providing unit unchecked ^ΓInter-Degree] : After students click "Add", the system will indicate "Not Inter-Degree."
 - b. The course providing unit unchecked [[]Inter-Department] : After students click "Add", the system will indicate "Not Inter-Department."
 - c. The course providing unit unchecked [¬] Minor/Double major/Interdisciplinary Course Program/Employment Program 」: After students click "Add", the system will indicate "Not Inter-Department."
 - d. The course providing unit unchecked ^r Pre-graduate students] : After students click "Add", the system will indicate "Not Inter-Degree."
- (2) Successfully added: The system reminds "XX (course) added successfully!"
- (3) Add Failed: Common reasons are listed below.

No	Reason	Remind
1	Insufficient balance of the course	Insufficient balance of the course, fail to add.
2	Course Overlap	Two courses shown in the same time slot in course list.
3	After one of the following courses has been selected (Ex: Compulsory PE /electives PE and military training course), you can't select the same category of the course.	Courses of the same category have been added and can't be registered again!
4	Have already chosen two Extended General education elective courses	Courses of the same category have been added and can't be registered again!
5	Chosen courses have the same name	Courses of the same name have been added and can't be added again!
6	Credits are full	The number of credits is full, fail to add!

IX. The Second Stage Adding/Dropping Course (5/9)

- **D.** View the Selected Courses
 - (1) Check "Course List".

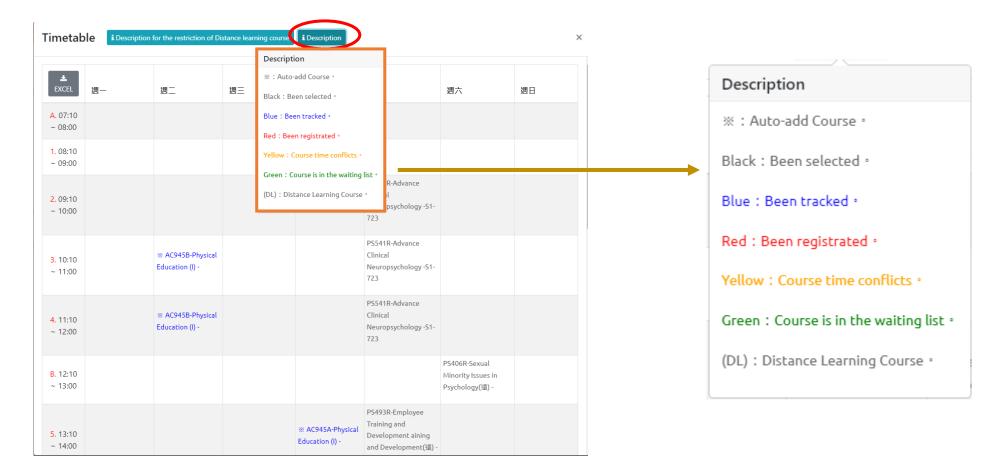
[Left List] Click "Course List" to display the detailed information of the course in "Course List".

Course List (4)	Course List								×
Drop PS541R-Advance Clinical Neuropsychology-General 5-234 Drop PS531R-Seminar on Emotion and Behavior Development- General 3-8CD	Course of	n Category 🗹 Cou	irse Category 🔽	draw automatic a Department Z Class Tir	Course co	□ Course Overl ode ☑ Course ⁻ sroom ☑ Rema	Title 🗹 Cour	rse Type	
Drop PS493R-Employee Training and Development aining and	Select item	Course suspension	Course Category	Department	Course code	Course Title 🗍 🔶	Course Type 🏺	Credit	Instructor
Development-General 5-567 Drop PS406R-Sexual Minority Issues in Psychology-General 6-B	Information Drop		General	PSM	PS541R	Advance Clinical Neuropsychology	Elective	3	Hsin-Te Chang
	Information Drop		General	PSM	PS531R	Seminar on Emotion and Behavior Development	Elective	3	Chen, Yunn-Ru

IX. The Second Stage Adding/Dropping Course (6/9)

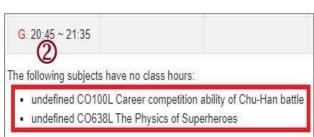
(2) Check "Timetable"

1. Click on "Related Instructions" to explain the status of the course represented by the symbol or color.



IX. The Second Stage Adding/Dropping Course (7/9)

2. Courses without class time are displayed at the bottom of the "Timetable".



3. Click "Excel" to download Timetable.

	檔案 常用	插入 版面配置 公式 資料	校開 檢視 ♀ 告訴	我您想要執行的動作		
3	E16 -	$\therefore \qquad \checkmark \checkmark f_x$				
	A	В	С	D	E	F
	1 EXCEL	週一	週二	週三	週四	週五
	2 A. 07:10 ~ 08:0	0				
	3 1.08:10 ~ 09:0					
	4 2.09:10 ~ 10:0) 🔆 E325H-Operations Research(I) -E3-206				X E322H-Production Planning and Control -E3-105
00	5 3. 10:10 ~ 11:0) 🔆 E325H-Operations Research(I) -E3-206			※ IE390H-Quality Control Laboratory - E3-307	X IE322H-Production Planning and Control -E3-105
	6 4.11:10~12:0	X IE325H-Operations Research(I) - E3-206			※ E390H-Quality Control Laboratory - E3-307	X IE322H-Production Planning and Control -E3-105
	7 B. 12:10~13:0	0				
	8 9 5. 13:10~ 14:0 10)		GE226A-Introduction to Life Education -		
	11 6. 14:10 ~ 15:0)	IE306E-Probability & Statistics (1) -E3-206	GE226A-Introduction to Life Education -	X E347H-Quality Control -E3-206	
	13 7.15:10~16:0)			※ E347H-Quality Control -E3-206	
	14 8.16:10~17:0)			🔆 E347H-Quality Control -E3-206	
	15 C. 17:05 ~ 17:5	5 🔆 IE323H-Production Control Labs -E3-307				
	16 D. 18:00 ~ 18:5	0 🔆 1E323H-Production Control Labs -E3-307				
	17 E. 18:55 ~ 19:4	5				
	18 F. 19:50 ~ 20:4)				
	19 G. 20:45 ~ 21:3					

IX. The Second Stage Adding/Dropping Course (8/9)


E. Drop Course

(1) Enter "Course List" and click "Drop".

[Left List] Click "Course List" to display the detailed information of the course in "Course List".

Course List (4) Drop PS541R-Advance Clinical Neuropsychology-General 5-234 Drop PS531R-Seminar on Emotion and Behavior Development-		Course List Course suspension Auto-add Withdraw automatic adding courses Course Overlap or not Program Category Course Category Department Course code Course Title Course Type Course duration Credit Instructor Class Time Classroom Remark Distance learning course Distance learning course Course Course Course									
General 3-8CD		Select item	Course suspension	Course Category	Department	Course code	Course Title 🗍	Course Type 🗢	Credit	Instructor	
Drop PS493R-Employee Training and Development aining and Development-General 5-567 Drop PS406R-Sexual Minority Issues in Psychology-General 6-B		Drop		General	PSM	PS541R	Advance Clinical Neuropsychology	Elective	3	Hsin-Te Chang	
		Information Drop		General	PSM	PS531R	Seminar on Emotion and Behavior Development	Elective	3	Chen, Yunn-Ru	

(2) Please click on [Ok] to confirm and drop the following course.



IX. The Second Stage Adding/Dropping Course (9/9)

- (3) Instructions for Withdrawing about "Auto-add" Courses
 - 1. Enter "Course List" to select the button of "Auto-add" and "Withdraw automatic adding courses" in the displayed fields.
 - 2. To view the remark of "Auto-add" Courses

Auto-add	Withdraw automatic adding courses	Description of Withdraw
V	Non-Withdraw	Students cannot drop the course by themselves. * Remind : The course cannot be withdrawn by students, please contact the course providing unit.
V	Can Withdraw	Students can drop the course by themselves.

 Course Departm Classroom 		Auto-add Withdraw autom Course code Course Title Remark Distance learning course	atic adding courses Course Type □	Course C Course duration	i on the second	 Program Cat t Instructor 	-
Select item	Auto-add	Withdraw automatic adding courses	Course Category	Department	Course code	Course Title 🗘	Course T
Information Drop	v	Non-withdraw	General	IE	IE322H	Production Planning and Control	Core
nformation Drop	v	Non-withdraw	General	IE	IE323H	Production Control Labs	Core
Drop	v	Non-withdraw	General	IE	IE325H	Operations Research(I)	Core
Drop	v	Non-withdraw	General	IE	IE347H	Quality Control	Core
Information Drop	v	Non-withdraw	General	IE	IE390H	Quality Control Laboratory	Core